





### TABLE OF CONTENTS

# KOHLER. Diesel KDI 4-5 KDI 3404TCR > 56kW 6-9 KDI 3404TCR < 56kW 10-13 KDI 3404TM 14-27 KDI 2504TCR 28-33 KDI 2504M 34-45 KDI 1903TCR 46-49 KDI 1903M

## Liquid-Cooled Diesel Engines Air-Cooled Diesel Engines 50-51 KDW 2204/T 80-81 KD 625-2 52-55 KDW 2204 82-85 KD 425-2 56-59 KDW 1603 86-90 KD15 440 60-67 KDW 1404 92-97 KD15 350 68-75 KDW 1003 98-99 KD15 225 76-77 KDW 702 100-101 3LD 450 78-79 LDW 492

Gasoline Engines
<b>102-103</b> ECH980
104-109 ECH730 / ECH749
110-111 ECV749
112-113 ECH440
114-115 CH620 / CH680
116-121 CH270 / CH440
122-125 SH265

#### **KDI 3404TCR** P > 56kW

Combustion System Cooling System Intake System Warranty



MODEL	KDI-TCW 3404C3/22	KDI-TCV 3404U4/22	KDI-TCP 3404E5/22	
MAX. POWER kW (hp) @ rpr	100 (134) @ 2200	100 (134) @ 2200	105 (141) @ 2200	
MAXIMUM TORQUE Nm @ rpr	500 @ 1400	500 @ 1400	650 @ 1400	
EMISSION COMPLIANCE	China 3	EU Stage IV US Tier 4 Final	EU Stage V US Tier 4 Final	
KOHLER FLEX	C3 (EGR)	U4 (EGR+DOC+SCR)	E5 (DOC+DPF+SCR)	
AFTERCOOLER	•	•	•	
NUMBER OF CYLINDERS		4		
BORE AND STROKE mr	96 x 116			
<b>DISPLACEMENT</b> cm	3	3359		
OIL SUMP CAPACITY	I	15.6		
<b>LENGHT</b> mr	ı	718		
WIDTH mr	580			
<b>HEIGHT</b> mr	816			
DRY WEIGHT k		394		





KDI 3404TCR		KDI 3404TCR	
CUSTOMER	Arbos Group (Italy)	CUSTOMER	Favero (Italy)
APPLICATION	Tractor	APPLICATION	Snow Groomer
MACHINE MODEL	P5000	MACHINE MODEL	Snow Rabbit 3X

#### **KDI 3404TCR** P < 56kW

Combustion System Cooling System Intake System Warranty




MODEL	KDI-TCL 3404U4/22	KDI-TCN 3404E5/22	KDI-TC1 3404E5/22
MAX. POWER kW (hp) @ rpm	55.4 (74) @ 2200	55.4 (74) @ 2200	55.4 (74) @ 2200
MAXIMUM TORQUE Nm @ rpm	375 @ 1400	465 @ 1100	330 @ 1400
EMISSION COMPLIANCE	EU Stage III B  US Tier 4 Final  US Tier 4 Final		
KOHLER FLEX	U4 (EGR+DOC)	E5 (EGR-	+DOC+DPF)
AFTERCOOLER	•	•	NO
NUMBER OF CYLINDERS		4	
BORE AND STROKE mm	96 x 116		
<b>DISPLACEMENT</b> cm <sup>3</sup>	3359		
OIL SUMP CAPACITY	15.6		
<b>LENGHT</b> mm	718		
WIDTH mm	580		
<b>HEIGHT</b> mm	816		
<b>DRY WEIGHT</b> kg		394	





CUSTOMER	Haulotte (France)	CUSTOMER	Komplet (Italy)
APPLICATION	Telehandler	APPLICATION	Jaw Crusher
MACHINE MODEL	HTL 4017	MACHINE MODEL	Lem Track 7040





KDI 3404TCR		KDI 3404TCR	
CUSTOMER	KPS (USA)	CUSTOMER	Mori (Italy)
APPLICATION	Generator	APPLICATION	Drillig Rigs
MACHINE MODEL	50REZGB	MACHINE MODEL	M 40

#### **KDI 3404TM**

Combustion System Cooling System Intake System Warranty



MAIN SPECS			KDI 3404TM	
POWER* 50	0 Hz @ 1500 rpm	Stand-by Power (kW/hp)	Prime Power (kW/hp)	Emission Compliance
FOWEN 50	J H2 @ 1300 Ipili	61.0 / 81.7	55.5 / 74.3	not emissioned
MAXIMUM TORQUE	Nm @ rpm		300 @ 1500	
NUMBER OF CYLINDE	RS		4	
BORE AND STROKE	mm		96 x 116	
DISPLACEMENT	cm <sup>3</sup>		3359	
OIL SUMP CAPACITY	1		15.6	
LENGHT	mm		718	
WIDTH	mm		580	
HEIGHT	mm		816	
DRY WEIGHT	kg		394	

<sup>\*:</sup> indicative only. China 4 emissions limits under definition For all settings related to emission regulations, please refer to the specific literature available on KohlerPower.it





CUSTOMER	AEM (Spain)
APPLICATION	Genset
MACHINE MODEL	RKW40SPLF/S

KDI 3404TM RKW40SPLF/S5

APPLICATION Genset MACHINE MODEL CTK-63LRI SIIIA



### **KDI 2504TCR**

Combustion System Cooling System Intake System Warranty



MODEL	KDI-TCK 2504U3/26	KDI-TCF 2504U4/26	KDI-TCR 2504E5/26	KDI-TC 2504E5/26
MAX. POWER kW (hp) @ rpm	55.4 (74) @ 2600	55.4 (74) @ 2600	55.4 (74) @ 2600	50 (67) @ 2600
MAXIMUM TORQUE Nm @ rpm	300 @ 1500	300 @ 1500	315 @ 1500	236 @ 1500
EMISSION COMPLIANCE	EU Stage IIIA US Tier 3 Equivalent	EU Stage IIIB US Tier 4 Final		tage V r 4 Final
KOHLER FLEX	U3	U4 (EGR+DOC)	E5 (EGR+I	DOC+DPF)
AFTERCOOLER	•	•	•	NO
NUMBER OF CYLINDERS	4			
BORE AND STROKE mm	88 x 102			
<b>DISPLACEMENT</b> cm <sup>3</sup>	2482			
OIL SUMP CAPACITY	11.3 *			
<b>LENGHT</b> mm	704.3			
<b>WIDTH</b> mm	523.2			
<b>HEIGHT</b> mm	719.5			
<b>dry weight</b> kg		26	67	

<sup>\*</sup> without dynamic balancers







KDI 2504TCR		KDI 2504TCR	
CUSTOMER	Babini Giorgio (Italy)	CUSTOMER	BCS Group (Italy)
APPLICATION	Forklift	APPLICATION	Tractor
MACHINE MODEL	Sirio 27.4	MACHINE MODEL	Thor L80



	KDI 230410II		NDI 230410II
CUSTOMER	BCS Group (Italy)	CUSTOMER	CMC Industries (Italy)
APPLICATION	Tractor	APPLICATION	Forklift
MACHINE MODEL	Volcan L80	MACHINE MODEL	Agile





	KDI 25041GK		KDI 25041GK
CUSTOMER	CO.M.AN (Italy)	CUSTOMER	Durso (Italy)
APPLICATION	Sprayer	APPLICATION	Transporter
MACHINE MODEL	AGRI js 810	MACHINE MODEL	Farmer S compact






KDI 2504TCR		KDI 2504TCR	
CUSTOMER	Durso (Italy)	CUSTOMER	Durso (Italy)
APPLICATION	Transporter	APPLICATION	Transporter Municipal Machine
MACHINE MODEL	Farmer SVX	MACHINE MODEL	Multimobil X







CUSTOMER	Inmesol (Spain)	CUSTOMER	JCB (UK)
APPLICATION	Genset	APPLICATION	Backhoe
MACHINE MODEL	IKRN 5050	MACHINE MODEL	3CX Compact











CUSTOMER	Pierre Trattori (Italy)	CUSTOMER	TESMEC (Italy
APPLICATION	Tractor	APPLICATION	Trencher
MACHINE MODEL	P135.80	MACHINE MODEL	SideCut SC4F





#### KDI 2504TCR

CUSTOMER	Zoomlion (China)
APPLICATION	Tractor
MACHINE MODEL	RK754

#### **KDI 2504M**

Combustion System Cooling System Intake System Warranty Direct Injection Liquid Naturally aspirated 3 Years



MODEL	KDI-TCK 2504U3/26
MAX. POWER kW (hp) @ rpm	36.4 (49) @ 2600
MAXIMUM TORQUE Nm @ rpm	170 @ 1500
EMISSION COMPLIANCE	EU Stage III A
NUMBER OF CYLINDERS	4
BORE AND STROKE mm	88 x 102
<b>DISPLACEMENT</b> cm <sup>3</sup>	2482
OIL SUMP CAPACITY	11.3 *
<b>LENGHT</b> mm	704.3
WIDTH mm	452.5
<b>HEIGHT</b> mm	667.5
<b>DRY WEIGHT</b> kg	244

<sup>\*</sup> without dynamic balancers





	KDI 2304W		NDI 2304W
CUSTOMER	BCS Group (Italy)	CUSTOMER	BCS Group (Italy)
APPLICATION	Tractor	APPLICATION	Tractor
MACHINE MODEL	Ferrari Cobram 60 RS	MACHINE MODEL	Pasquali Eos 6.60





	KDI 2504M		KDI 2504M
CUSTOMER	BCS Group (Italy)	CUSTOMER	Comaca (Italy)
APPLICATION	Tractor	APPLICATION	Transporter
MACHINE MODEL	Valiant 600 RS	MACHINE MODEL	Mithos







	KDI 2504M		KDI 2504M
CUSTOMER	SDMO (France)	CUSTOMER	Spray Team (Italy)
APPLICATION	Genset	APPLICATION	Sprayer
MACHINE MODEL	K27	MACHINE MODEL	Scout

### **KDI 1903TCR**

Combustion System Cooling System Intake System Warranty



MODEL	KDI-TCQ 1903U3/26	KDI-TCF 1903U4/26	KDI-TCR 1903E5/26	KDI-TC 1903E5/26
MAX. POWER kW (hp) @ rpm	42 (56) @ 2600	42 (56) @ 2600	42 (56) @ 2600	37 (50) @ 2600
MAXIMUM TORQUE Nm @ rpm	225 @ 1500	225 @ 1500	225 @ 1500	170 @ 1500
EMISSION COMPLIANCE	EU Stage IIIA US Tier 3 Equivalent	EU Stage IIIB EU Stage V US Tier 4 Final US Tier 4 Final		
KOHLER FLEX	R FLEX U3 U4 (EGR+DOC)		E5 (EGR+DOC+DPF)	
AFTERCOOLER	•	•	•	NO
NUMBER OF CYLINDERS	3			
BORE AND STROKE mm	88 x 102			
<b>DISPLACEMENT</b> cm <sup>3</sup>	1861			
OIL SUMP CAPACITY	8.5			
<b>LENGHT</b> mm	598.3			
WIDTH mm	530			
<b>HEIGHT</b> mm	726			
<b>dry weight</b> kg	233			







KDI 1903TCR		KDI 1903TCR	
CUSTOMER	Baoli (China)	CUSTOMER	Feeler (China)
APPLICATION	Forklift	APPLICATION	Forklift
MACHINE MODEL	KB25	MACHINE MODEL	FD25





KDI 1903TCR		KDI 1903TCR	
CUSTOMER	Goodsense (China)	CUSTOMER	Hangfu (China)
APPLICATION	Forklift	APPLICATION	Baggage Transfer Truck
MACHINE MODEL	FD30	MACHINE MODEL	HF1843



APPLICATION	Forklift	APPLICATION	Towing Tractor
MACHINE MODEL	FD25	MACHINE MODEL	TD25





	KDI 19031CK		KDI 19031CK
CUSTOMER	Hubtex (Germany)	CUSTOMER	JCB (UK)
APPLICATION	Sideloader	APPLICATION	Skid Steer Loader
MACHINE MODEL	3050 XDQ	MACHINE MODEL	155





KDI	190	)3T	CR

CUSTOMER	JJCC (China)
APPLICATION	Towing Tracto

MACHINE MODEL

**Towing Tractor** 

QCD 25

CUSTOMER

Laski (Czech Republic)

APPLICATION

Stump Cutter

MACHINE MODEL

P56 RX







KDI 1903TCR		KDI 1903TCR	
CUSTOMER	MultiOne (Italy)	CUSTOMER	Rotair (Italy)
APPLICATION	Mini Loader	APPLICATION	Air Compressor
MACHINE MODEL	9.6	MACHINE MODEL	D 185 T4F







KDI 1903TCR		KDI 1903TCR	
CUSTOMER	Vermeer (USA)	CUSTOMER	Vmax (China)
APPLICATION	Stomp Cutter	APPLICATION	Forklift
MACHINE MODEL	SC552	MACHINE MODEL	CPCD30

# **KDI 1903M**

Combustion System Cooling System Intake System Warranty Direct Injection Liquid Naturally aspirated 3 Years



MODEL	KDI-M 1903EA/26
MAX. POWER kW (hp) @ rpm	31 (42) @ 2600
MAXIMUM TORQUE Nm @ rpm	133 @ 1500
EMISSION COMPLIANCE	EU Stage III A
NUMBER OF CYLINDERS	4
BORE AND STROKE mm	88 x 102
DISPLACEMENT cm <sup>3</sup>	1861
OIL SUMP CAPACITY	8.5
<b>LENGHT</b> mm	598.3
WIDTH mm	452.5
<b>HEIGHT</b> mm	667.5
<b>DRY WEIGHT</b> kg	210





KDI 1903M		KDI 1903M	
CUSTOMER	FSI Power Tech (Denmark)	CUSTOMER	Inmesol (Spain)
APPLICATION	Stump Cutter	APPLICATION	Generator
MACHINE MODEL	FSI D42	MACHINE MODEL	AK 009





			THE RESIDENCE OF THE PARTY OF T
	KDI 1903M		KDI 1903M
CUSTOMER	Inmesol (Spain)	CUSTOMER	StarPower (Italy)
APPLICATION	Generator	APPLICATION	Generator
MACHINE MODEL	IKRN 022	MACHINE MODEL	ECO SP-20-KH

# **KDW 2204/T**



Combustion System Cooling System Intake System Warranty

MODEL

Indirect injection Liquid Turbocharged 3 Years

MAX. POWER kW (hp	) @ rpm	46 (61.6) @ 3000
MAXIMUM TORQUE Nn	n @ rpm	178 @ 1700
EMISSION COMPLIANCE		EU Stage III A
NUMBER OF CYLINDERS		4
BORE AND STROKE	mm	88 x 90.4
DISPLACEMENT	cm³	2199
FUEL TANK CAPACITY	I	Options available 7, 15, 29, 45
OIL SUMP CAPACITY	1	4.5 / 5.7 *
LENGHT	mm	663
WIDTH	mm	471.1
HEIGHT	mm	640.4
DRY WEIGHT	kg	197


KDW2204T

<sup>\*</sup> without dynamic balancers



## KDW2204/T

CUSTOMER	CO.M.AN (Italy)
APPLICATION	Harvester
MACHINE MODEL	JS 120/C



Combustion System Cooling System Intake System Warranty Indirect injection Liquid Naturally aspirated 3 Years

MODEL	KDW2204 ECE R 24	KDW2204 UI30	
MAX. POWER kW (hp) @ rpm	34.5 (46.2) @ 3000 36.6 (49) @ 3000		
MAXIMUM TORQUE Nm @ rpm	130 @ 1800	132.5 @ 2100	
EMISSION COMPLIANCE	ECE R 24	US Tier 4 Final / EU Stage IIIA	
NUMBER OF CYLINDERS		4	
BORE AND STROKE mm	88 x 90.4		
<b>DISPLACEMENT</b> cm <sup>3</sup>	2199		
FUEL TANK CAPACITY	Options available 7, 15, 29, 45		
OIL SUMP CAPACITY	4.5 / 5.7 *		
<b>LENGHT</b> mm	663		
WIDTH mm	445		
<b>HEIGHT</b> mm	593	3.15	
<b>DRY WEIGHT</b> kg	19	92	

<sup>\*</sup> without dynamic balancers





	KDW2204		KDW2204
CUSTOMER	BCS Group (Italy)	CUSTOMER	CFC (Italy)
APPLICATION	Tractor	APPLICATION	Beach Cleaner
MACHINE MODEL	Ferrari Cobram 50	MACHINE MODEL	Big Tapiro





		CONTRACTOR AND ADDRESS OF THE PARTY OF THE P	THE RESERVE THE PARTY OF THE PA
	KDW2204		KDW2204
CUSTOMER	Labinprogres (Croatia)	CUSTOMER	Negri (Italy)
APPLICATION	Tractor	APPLICATION	Wood Chipper
MACHINE MODEL	Tuber 50	MACHINE MODEL	R340DL50OTRGN

**Combustion System Cooling System** Intake System Warranty

Indirect injection Liquid Naturally aspirated 3 Years



MODEL	KDW1603 ECE R 24	KDW1603 UI30	KDW1603 E536	
MAX. POWER kW (hp) @ rpn	27.6 (37.0) @ 3000	29.0 (39) @ 3000	18.8 (25.2) @ 2600	
MAXIMUM TORQUE Nm @ rpn	103 @ 1650	104 @ 1650	100 @ 1600	
EMISSION COMPLIANCE	ECE R 24	US Tier 4 Final / EU Stage IIIA	EU Stage V	
NUMBER OF CYLINDERS		4		
BORE AND STROKE mn		88 x 90.4		
<b>DISPLACEMENT</b> cm	3	2199		
FUEL TANK CAPACITY	Options available 7, 15, 29, 45			
OIL SUMP CAPACITY		3.8		
<b>LENGHT</b> mn		563		
WIDTH mn	445			
<b>HEIGHT</b> mn	593.15			
<b>dry weight</b> kạ		156		





KDW1603		KDW1603	
CUSTOMER	Cerruti (Italy)	CUSTOMER	Euromacchine (Italy)
APPLICATION	Tractor	APPLICATION	Water Pump
MACHINE MODEL	TA 5000	MACHINE MODEL	Rovatti EMP 12 LR





KDW1603		KDW1603	
CUSTOMER	Goldoni (Italy)	CUSTOMER	MEV (Italy)
APPLICATION	Tractor	APPLICATION	Concrete Mixer
MACHINE MODEL	Ronin 50	MACHINE MODEL	BT 1600



Cooling System
Intake System
Warranty

MODEL

MAX. POWER KW
MAXIMUM TORQ
EMISSION COMP

**Combustion System** 

Indirect injection Liquid Naturally aspirated 3 Years



MODEL		KDW1404 EA36	KDW1404 U427	KDW1404 E536
MAX. POWER kW (hp	) @ rpm	24.5 (32.8) @ 3600	17.9 (24.0) @ 2700	18.8 (25.2) @ 3000
MAXIMUM TORQUE Nn	n @ rpm	78.0 @ 2000	65.0 @ 1600	78.0 @ 2000
EMISSION COMPLIANCE		EU Stage IIIA	US Tier 4 Final	EU Stage V
NUMBER OF CYLINDERS			4	
BORE AND STROKE	mm		75 x 77.6	
DISPLACEMENT	cm³	1372		
FUEL TANK CAPACITY	1	Options available 7, 15, 29		
OIL SUMP CAPACITY	1	3.2		
LENGHT	mm	599		
WIDTH	mm	412		
HEIGHT	mm	519		
DRY WEIGHT	kg		98	



	KDW1404		KDW1404
CUSTOMER	BCS Group (Italy)	CUSTOMER	BCS Group (Italy)
APPLICATION	Tractor	APPLICATION	Tractor
MACHINE MODEL	Vivid 400	MACHINE MODEL	Pasquali Era 9.40





KDW1404		KDW1404	
CUSTOMER	BCS Ferrari (Italy)	CUSTOMER	CFC (Italy)
APPLICATION	Tractor	APPLICATION	Beach Cleaner
MACHINE MODEL	Raptor 40	MACHINE MODEL	Speed Tapiro





KDW1404		KDW1404	
CUSTOMER	Laski (Czech Republic)	CUSTOMER	MEV (Italy)
APPLICATION	Wood-Chipper	APPLICATION	Dumper
MACHINE MODEL	LS160DW Track	MACHINE MODEL	DR800





NOTITION.			NOTITION .
CUSTOMER Negri (Italy)		CUSTOMER	Ningbo Bopu (China)
APPLICATION Wood Chip	per	APPLICATION	Duble Drum Roller
MACHINE MODEL R330D35LC	DN	MACHINE MODEL	RZ238V





KDW1404		KDW1404	
CUSTOMER	Pagani Geotechnical Equipment (Italy)	CUSTOMER	Piquersa (Spain)
APPLICATION	Penetrometer	APPLICATION	Sweeper
MACHINE MODEL	TG 73-200	MACHINE MODEL	BA-2500-AC





KDW1404		NDW 14U4	
CUSTOMER	Rosso Macchine Agricole (Italy)	CUSTOMER	SDMO (France)
APPLICATION	Fruit Harvesting Truck	APPLICATION	Genset
MACHINE MODEL	Fruttolo	MACHINE MODEL	K12

Combustion System Cooling System Intake System Warranty Indirect injection Liquid Naturally aspirated 3 Years




MODEL		KDW1003 ECE R 24	KDW1003 U436	KDW1003 E536	
MAX. POWER kW (hp) @	rpm	18.6 (24.9) @ 3600	17.7 (23.7) @ 3600	18.8 (25.2) @ 3600	
MAXIMUM TORQUE Nm @	rpm	62.5 @ 2000	50.0 @ 2600	63.0 @ 2300	
EMISSION COMPLIANCE		ECE R 24	US Tier 4 Final	EU Stage V	
NUMBER OF CYLINDERS		3			
BORE AND STROKE	mm	75 x 77.6			
DISPLACEMENT	cm³	1028			
FUEL TANK CAPACITY	I	Options available 7, 15, 29			
OIL SUMP CAPACITY	- 1	2.4			
LENGHT	mm	516			
WIDTH	mm	412			
HEIGHT	mm	519			
DRY WEIGHT	kg		85		





	KDW1003		KDW1003
CUSTOMER	Bitimec (Italy)	CUSTOMER	Caravaggi (Italy)
APPLICATION	Train Washing System	APPLICATION	Bio Shredder
MACHINE MODEL	SEP1000	MACHINE MODEL	BIO235







KDW1003		KDW1003	
CUSTOMER	HYCON (Denmark)	CUSTOMER	MEV (Italy)
APPLICATION	Hydraulic Power Pack	APPLICATION	Concrete Mixer
MACHINE MODEL	HPP13	MACHINE MODEL	TM1000







	KDW1003		KDW1003
CUSTOMER	Terex (USA)	CUSTOMER	RCM (Italy)
APPLICATION	Light Tower	APPLICATION	Sweeper
MACHINE MODEL	RL4	MACHINE MODEL	Mille






KDW1003		KDW1003	
CUSTOMER	Walker (USA)	CUSTOMER	Weber (Germany)
APPLICATION	Lawn Mover	APPLICATION	Reversible Compactor
MACHINE MODEL	H24d	MACHINE MODEL	CR12

## **KDW 702**

Combustion System Cooling System Intake System Warranty Indirect injection Liquid Naturally aspirated 3 Years



MODEL		KDW702 ECE R 24	KDW702 U436	KDW702 E536
MAX. POWER kW (hp	) @ rpm	11.5 (15.4) @ 3600	11.5 (15.4) @ 3600	11.6 (15.5) @ 3600
MAXIMUM TORQUE Nr	n @ rpm	37.8 @ 2000	34.0 @ 2600	35.0 @ 2600
EMISSION COMPLIANCE		ECE R 24	US Tier 4 Final	EU Stage V
NUMBER OF CYLINDERS			2	
BORE AND STROKE	mm		75 x 77.6	
DISPLACEMENT	cm <sup>3</sup>	686		
FUEL TANK CAPACITY	I	Options available 7, 15, 29		
OIL SUMP CAPACITY	1	1.6		
LENGHT	mm		424	
WIDTH	mm	412		
HEIGHT	mm	519		
DRY WEIGHT	kg		66	



## **LDW 492**

Combustion System Cooling System Intake System Warranty



MODEL	LDW 492
MAX. POWER kW (hp) @ rpm	8.5 (11.4) @ 3600
MAXIMUM TORQUE Nm @ rpm	28.0 @ 2200
EMISSION COMPLIANCE	Euro 4 (for on-road quadricycle)
NUMBER OF CYLINDERS	2
BORE AND STROKE mm	69 x 64
DISPLACEMENT cm <sup>3</sup>	478
FUEL TANK CAPACITY	n.a.
OIL SUMP CAPACITY	2.1
<b>LENGHT</b> mm	426
WIDTH mm	493
<b>HEIGHT</b> mm	526
<b>DRY WEIGHT</b> kg	48.5



## **KD 625-2**



Combustion System Cooling System Intake System Warranty

MODEL

Direct injection Air Naturally aspirated 3 Years

MAX. POWER kW (hp) @	rpm	18.8 (25.5) @ 3000
MAXIMUM TORQUE Nm @	rpm	67.0 @ 2000
EMISSION COMPLIANCE		US Tier 3
NUMBER OF CYLINDERS		2
BORE AND STROKE	mm	95 x 88
DISPLACEMENT	cm <sup>3</sup>	1248
FUEL TANK CAPACITY	- 1	Options available 7, 10, 12
OIL SUMP CAPACITY	- 1	2.8
LENGHT	mm	633
WIDTH	mm	557
HEIGHT	mm	599
DRY WEIGHT	kg	115

KD 625-2



## **KD 425-2**

Combustion System Cooling System Intake System Warranty



MODEL	KD-425/2 NE36	KD-425/2 E536
MAX. POWER kW (hp) @ rpm	13 (17.4) @ 3600	13 (17.4) @ 3600
MAXIMUM TORQUE Nm @ rpm	40 @ 2200	40 @ 2200
EMISSION COMPLIANCE	ECE R 24	EU Stage V
NUMBER OF CYLINDERS	2	2
BORE AND STROKE mm	85 3	x 75
DISPLACEMENT cm <sup>3</sup>	851	
FUEL TANK CAPACITY	Options available 4, 6	
OIL SUMP CAPACITY	1.7	
LENGHT mm	48	35
WIDTH mm	46	64
<b>HEIGHT</b> mm	508	3.5
<b>DRY WEIGHT</b> kg	6	3



High pressure kit

MACHINE MODEL



Eurofire EMPJ

MACHINE MODEL

CUSTOMER	Fireco (Italy)	CUSTOMER	Idroelettrica (Italy)
APPLICATION	Fire-Fighting System	APPLICATION	Fire Fighting System

83



#### KD425-2

CUSTOMER	SDMO (France)
APPLICATION	Generating Set
MACHINE MODEL	DIESEL 15000



Combustion System Cooling System Intake System Warranty

MODEL		KD15-440 NE36	KD15-440 E536	KD15-440 U436 *
MAX. POWER kW (hp)	) @ rpm	7.5 (10.1) @ 3600	7.5 (10.1) @ 3600	7.5 (10.1) @ 3600
MAXIMUM TORQUE Nm	ı @ rpm	23 @ 2200	24.5 @ 2200	24.5 @ 2200
EMISSION COMPLIANCE		ECE R 24	EU Stage V	US Tier 4 Final
NUMBER OF CYLINDERS			1	
BORE AND STROKE	mm		86 x 76	
DISPLACEMENT	cm³		441	
FUEL TANK CAPACITY	1		4.3	
OIL SUMP CAPACITY	1		1.2	
LENGHT	mm		412.8	
WIDTH	mm		340	
HEIGHT	mm		493	
DRY WEIGHT	kg		46	

<sup>\*</sup> Dual speed







	KD15 440		KD15 440
CUSTOMER	Husqvarna (Sweden)	CUSTOMER	Irriland (Italy)
APPLICATION	Plate Compactor	APPLICATION	Hoose-reels Irrigation
MACHINE MODEL	LG 400	MACHINE MODEL	Superstar





KD15 440		KD15 440	
CUSTOMER	Lisam (Italy)	CUSTOMER	Pulitecno (Italy)
APPLICATION	Compressor	APPLICATION	Pressure Washer
MACHINE MODEL	LM 600	MACHINE MODEL	Blitz Hot WS200.15




CUSTOMER	SDMO (France)
APPLICATION	Generating Set
MACHINE MODEL	6000 E

Combustion System Cooling System Intake System Warranty



MODEL	KD15-350 NE36	KD15-350 U436*	KD15-350 E536			
MAX. POWER kW (hp) @ rpm	5.1 (6.8) @ 3600	5.0 (6.7) @ 3600	5.5 (7.4) @ 3600			
MAXIMUM TORQUE Nm @ rpm	15.3 @ 2400	14.6 @ 2500	16.0 @ 2500			
EMISSION COMPLIANCE	-	US Tier 4 Final	EU Stage V			
NUMBER OF CYLINDERS		1				
BORE AND STROKE mm		82 x 66				
DISPLACEMENT cm <sup>3</sup>		349				
FUEL TANK CAPACITY	4.3					
OIL SUMP CAPACITY	1.2					
<b>LENGHT</b> mm	386.5					
<b>WIDTH</b> mm	300.9					
<b>HEIGHT</b> mm		445.5				
<b>DRY WEIGHT</b> kg		33				

<sup>\*</sup> Single speed







	KD15 350		KD15 350
CUSTOMER	FNA Compressors (Italy)	CUSTOMER	FNA Compressors (Italy)
APPLICATION	Compressor	APPLICATION	Compressor
MACHINE MODEL	FINI BK 119	MACHINE MODEL	NUAIR NB7





KD15 350		KD15 350	
CUSTOMER	Meccanica Benassi (Italy)	CUSTOMER	SDMO (France)
APPLICATION	Motor Hoe	APPLICATION	Generating Set
MACHINE MODEL	RL 428	MACHINE MODEL	DIESEL 4000 C



CUSTOMER Edil Lame (Italy)

APPLICATION Concrete Mixer

MACHINE MODEL Evo 350

Combustion System Cooling System Intake System Warranty



MODEL	KD15 225
MAX. POWER kW (hp) @ rpr	3.3 (4.5) @ 3600
MAXIMUM TORQUE Nm @ rpr	10.4 @ 2400
EMISSION COMPLIANCE	No regulations
NUMBER OF CYLINDERS	1
BORE AND STROKE mr	69 x 60
<b>DISPLACEMENT</b> cm	3 224
FUEL TANK CAPACITY	3
OIL SUMP CAPACITY	0.9
<b>LENGHT</b> mr	358
WIDTH mr	265
<b>HEIGHT</b> mr	417
<b>DRY WEIGHT</b> k	28





	KD15 225		KD15 225
CUSTOMER	Batmatic (Italy)	CUSTOMER	GMP (Italy)
APPLICATION	Vibrating Plate	APPLICATION	Pump
MACHINE MODEL	CR2140	MACHINE MODEL	B2KQ-A

# 3LD 450



Combustion System Cooling System Intake System Warranty

MODEL	3LD 450
MAX. POWER kW (hp) @ rpm	7.3 (10.0) @ 3000
MAXIMUM TORQUE Nm @ rpm	33.5 @ 1800
EMISSION COMPLIANCE	No regulations
NUMBER OF CYLINDERS	1
BORE AND STROKE mm	85 x 90
<b>DISPLACEMENT</b> cm <sup>3</sup>	510
FUEL TANK CAPACITY	5.3
OIL SUMP CAPACITY	1.75
<b>LENGHT</b> mm	466
WIDTH mm	422
<b>HEIGHT</b> mm	568
<b>DRY WEIGHT</b> kg	60



CUSTOMER	BCS Group (Ita
APPLICATION	Lawnmover
MACHINE MODEL	BCS 622

# **ECH940 ECH980**



## **Command PRO. EFI**

Cooling Air

Cylinders V-Twin
Shaft Horizontal
Warranty 3-Yr Commercial

Engine Type

Closed-loop EFI, four-cycle, gasoline, OHV, cast-iron cylinder liner, aluminum block

**Additional Features** 

Large-capacity air, fuel and oil filters; high-performance spark plugs; hydraulic valve lifters



MODEL		ECH940	ECH980
GROSS POWER @ 3600 rpm	max. hp (kW)	35 (26.1) 38 (28.3)	
DISPLACEMENT	cu in (cc)	61.0	(999)
BORE	in (mm)	3.5 (90)	
STR0KE	in (mm)	3.1 (	78.5)
PEAK TORQUE @ rpm	ft-lb (Nm)	56.0 (75.9) @ 3000	58.0 (78.6) @ 3400
COMPRESSION RATIO		8.8:1	
DRY WEIGHT	lb (kg)	132 (60)	
OIL CAPACITY	U.S. qt (L)	2.0 (1.9)	
LUBRICATION		Full-pressure lubrication with full-flow filter	
DIMENSIONS* LxWxH	in (mm)		19.1 x 23.6 (402 x 484 x 600) 19.1 x 27.5 (435 x 484 x 699)

\*Length is front to rear of engine. Width is valve cover to valve cover. Height is mounting surface to top of air cleaner.



	ECH980		ECH980
CUSTOMER	Laski (Czech Republic)	CUSTOMER	TS Industrie (Germany)
APPLICATION	Stump Cutter	APPLICATION	Wood Chipper
MACHINE MODEL	F 500 HR	MACHINE MODEL	WS/16-38P

## ECH630, ECH650 ECH730, ECH740 ECH749

### Command PRO<sub>®</sub> EFI

Cooling Cylinders

Warranty

Shaft

Air

V-Twin
Horizontal
3-Yr Commercial

**Engine Type** 

Closed-loop EFI, four-cycle, gasoline, OHV, cast-iron cylinder liner, aluminum block

**Additional Features** 

Large-capacity air, fuel and oil filters; high-performance spark plugs; hydraulic valve lifters



MODEL		ECH630	ECH650	ECH730	ECH740	ECH749
GROSS POWER @ 3600 rpm	max. hp (kW)	19 (14.2)	21 (15.7)	23 (17.2)	25 (18.6)	26.5 (19.8)
DISPLACEMENT	cu in (cc)	42.4	(694)		45.6 (747)	
BORE	in (mm)	3.2	(80)		3.3 (83)	
STROKE	in (mm)			2.7 (69)		
PEAK TORQUE @ rpm	ft-lb (Nm)	34.2 (46.4) @ 2200	34.5 (46.8) @ 2600	38.1 (51.7) @ 2200	38.8 (52.6) @ 2400	40.0 (54.2) @ 2600
COMPRESSION RATIO		8.7:1				
DRY WEIGHT	lb (kg)	108 (49)				
OIL CAPACITY	U.S. qt (L)	2.0 (1.9)				
LUBRICATION		Full-pressure lubrication with full-flow filter				
DIMENSIONS* LxWxH	in (mm)			aner 14.6 x 18.2 x 18 aner 14.8 x 18.9 x 24	.7 (371 x 462 x 475) .5 (376 x 480 x 622)	

\*Length is front to rear of engine. Width is valve cover to valve cover. Height is mounting surface to top of air cleaner.





CUSTOMER	Laski (Czech Republic)	CUSTOMER	Walker (USA)
APPLICATION	Stump Cutter	APPLICATION	Lawn Mover
MACHINE MODEL	F 460 EI	MACHINE MODEL	B23i





ECH749		ECH749	
CUSTOMER	FSI Power Tech (Denmark)	CUSTOMER	Laski (Czech Republic)
APPLICATION	Stump Cutter	APPLICATION	Wood Chipper
MACHINE MODEL	FSI B28	MACHINE MODEL	LS 160P TRACK



#### ECH749

CUSTOMER Walker (USA)

APPLICATION

Lawn Mover

MACHINE MODEL

H27i

## ECV630, ECV650, ECV730, ECV740, **ECV749**

#### **Command PRO**<sub>®</sub> **EFI**

Cooling

Warranty

Shaft

Air

**Engine Type** 

Cylinders

V-Twin Vertical

3-Yr Commercial

Closed-loop EFI, four-cycle, gasoline, OHV, cast-iron cylinder liner, aluminum block

**Additional Features** 

Large-capacity air, fuel and oil filters; high-performance spark plugs; hydraulic valve lifters



MODEL		ECV630	ECV650	ECV730	ECV740	ECV749
GROSS POWER @ 3600 rpm	max. hp (kW)	19 (14.2)	21 (15.7)	23 (17.2)	25 (18.6)	26.5 (19.8)
DISPLACEMENT	cu in (cc)	42.4	(694)		45.6 (747)	
BORE	in (mm)	3.2	(80)		3.3 (83)	
STROKE	in (mm)			2.7 (69)		
PEAK TORQUE @ rpm	ft-lb (Nm)	34.2 (46.4) @ 2200	36.4 (46.8) @ 2600	39.1 (51.7) @ 2200	39.9 (52.6) @ 2400	40.9 (54.2) @ 2600
COMPRESSION RATIO		8.7	7:1		9.1:1	
DRY WEIGHT	lb (kg)			108 (49)		
OIL CAPACITY	U.S. qt (L)			2.0 (1.9)		
LUBRICATION			Full-pressu	re lubrication with fu	ıll-flow filter	
DIMENSIONS* L x W x H	in (mm)			aner 17.9 x 18.3 x 14. aner 21.3 x 18.5 x 17		

\*Length is front to rear of engine. Width is valve cover to valve cover. Height is mounting surface to top of air cleaner.





ECV730		ECV749	
CUSTOMER	Avant Tecno (Finland)	CUSTOMER	MultiOne (Italy)
APPLICATION	Mini Loader	APPLICATION	Mini Loader
MACHINE MODEL	Avant 225	MACHINE MODEL	2.3

### ECH440, ECH440LE

#### **Command PRO<sub>®</sub> EFI**

Cooling Cylinders

Shaft

Air

Single Horizontal

Warranty 3-Yr Commercial

**Engine Type** 

Closed-loop EFI, four-cycle, gasoline, OHV, cast-iron cylinder liner, aluminum head and crankcase

Additional Features

Quad-Clean, four-stage cyclonic air cleaner, dual ball bearings, large metal fuel tank,

ECH440LE includes catalytic muffler

MODEL		ECH440	ECH440LE	
GROSS POWER @ 3600 rpm	max. hp (kW)	14 (10.5)		
DISPLACEMENT	cu in (cc)	26.2 (429)		
BORE	in (mm)	3.5 (89)		
STROKE	in (mm)	2.7 (69)		
PEAK TORQUE @ rpm	ft-lb (Nm)	22.7 (30.8) @ 2800		
COMPRESSION RATIO		8.3:1		
DRY WEIGHT	lb (kg)	72.8 (33)		
OIL CAPACITY	U.S. qt (L)	1.16 (1.1)		
FUEL CAPACITY	U.S. qt (L)	7.4 (7)		
LUBRICATION		Splash		
DIMENSIONS* LxWxH	in (mm)	12.7 x 17.8 x 18.4 (324 x 452 x 467)	Consult factory for dimensions	

\*Length is recoil starter to PTO mounting surface. Height is with USA 50 state evap fuel cap.





	ECH440		ECH440
CUSTOMER	Palfinger Platforms (Italy)	CUSTOMER	Walker (USA)
APPLICATION	Access Platform	APPLICATION	Lawn Mover
MACHINE MODEL	P 180 AJTK	MACHINE MODEL	S14i





	ECH440		ECH440
CUSTOMER	Inmesol (Spain)	CUSTOMER	Inmesol (Spain)
APPLICATION	Genset	APPLICATION	Genset
MACHINE MODEL	AK 700	MACHINE MODEL	AK 900

# CH620, CH640, CH680, CH730, CH740, CH750



Cooling Cylinders

Warranty

Shaft

Air

V-Twin

Horizontal

3-Yr Commercial

**Engine Type** 

Four-cycle, gasoline, OHV, cast-iron cylinder liners, aluminum block

Additional Features

Large-capacity air, fuel and oil filters; high-performance spark plugs;

two-barrel carburetor (CH750); hydraulic valve lifters



MODEL		CH620	CH640	CH680	CH730	CH740	CH750
GROSS POWER @ 3600 rpm	max. hp (kW)	19 (14.2)	20.5 (15.3)	22.5 (16.8)	23.5 (17.5)	25 (18.6)	27 (20.1)
DISPLACEMENT	cu in (cc)		41.1 (674)		44.2	(725)	45.6 (747)
BORE	in (mm)		3.1 (80) 3.3 (83)				
STROKE	in (mm)			2.6 (67)			2.7 (69)
PEAK TORQUE @ rpm	ft-lb (Nm)	35.0 (47.5) @ 2400	35.7 (48.4) @ 2400	36.8 (49.9) @ 2800	38.4 (52.1) @ 2800	39.2 (53.1) @ 3000	41.2 (55.9) @ 3200
COMPRESSION RATIO			8.5:1 9.0:1			9.4:1	
DRY WEIGHT	lb (kg)			90 (41)			105 (48)
OIL CAPACITY	U.S. qt (L)		2.0 (1.9)				
LUBRICATION			Full-pressure lubrication with full-flow filter				
DIMENSIONS* LxWxH	in (mm)		CH620 – 740: 14 x 17.7 x 19 (355 x 421 x 483) CH750: 14 x 17.7 x 22.4 (355 x 451 x 568)				

\*Length is front to rear of engine. Width is valve cover to valve cover. Height is mounting surface to top of air cleaner.







СН730		СН730	
CUSTOMER	Inmesol (Spain)	CUSTOMER	Inmesol (Spain)
APPLICATION	Genset	APPLICATION	Genset
MACHINE MODEL	AK 1100	MACHINE MODEL	AK 1300

# CH245, CH255, CH260, CH270, CH395, CH440



Cooling Cylinders

Warranty

Shaft

Air V-Twin

Horizontal

3-Yr Commercial

**Engine Type** 

Four-cycle, gasoline, OHV, cast-iron cylinder liners, aluminum block

Additional Features

Large-capacity air, fuel and oil filters; high-performance spark plugs;

two-barrel carburetor (CH750); hydraulic valve lifters



MODEL		CH245	CH255	CH260	CH270	CH395	CH440	
GROSS POWER @ rpm	max. hp (kW)	4.5 (3.3) @ 3600	5.5 (4.0) @ 3600	6 (4.5) @ 4000	7 (5.2) @ 4000	9.5 (7.1) @ 4000	14 (10.5) @ 3600	
DISPLACEMENT	cu in (cc)	10.8	(177)	12.7	(208)	16.9 (277)	26.2 (429)	
BORE	in (mm)	2.7	(68)	2.8 (70)		3.1 (78)	3.5 (89)	
STROKE	in (mm)	1.9	1.9 (49)		2.1 (54)		2.7 (69)	
PEAK TORQUE @ rpm	ft-lb (Nm)	7.2 (9.8) @ 2800	8.3 (11.2) @ 2800	10.4 (14.1) @ 3000	10.5 (14.2) @ 3000	13.9 (18.8) @ 2800	22.7 (30.8) @ 2800	
COMPRESSION RATIO		8.	8.5:1		8.8:1		8.3:1	
DRY WEIGHT	Ib (kg)	33.2	33.2 (15)		(17.5)	61.5 (27.9)	72.8 (33)	
OIL CAPACITY	U.S. qt (L)		0.6	6 (0.6)		1.16 (1.3)		
FUEL CAPACITY	U.S. qt (L)	3.1	3.1 (3.0)		4.2 (4)		7.4 (7)	
LUBRICATION				;	Splash			
DIMENSIONS* LxWxH	in (mm)	9.7 x 13 (246 x 3	.9 x 14.1 54 x 358)	10.3 x 15 (260 x 38		12.4 x 17.8 x 16.8 (315 x 452 x 428)	12.7 x 17.8 x 18.4 (324 x 452 x 467)	

\*Length is recoil starter to PTO mounting surface. Height is with USA 50 state evap fuel cap.





CH270		CH270		
CUSTOMER	Breaker (Italy)	CUSTOMER	Breaker (Italy)	
APPLICATION	Power Towel	APPLICATION	Vibrating Plate	
MACHINE MODEL	KC60	MACHINE MODEL	BK 75	





	CH270		CH440
CUSTOMER	CFC (Italy)	CUSTOMER	Carod (Spain)
APPLICATION	Beach Cleaning	APPLICATION	Generator
MACHINE MODEL	Baby Tapiro	MACHINE MODEL	СМК





CH440		CH440		
CUSTOMER	FSI Power Tech (Denmark)	CUSTOMER	Saint-Gobain (France)	
APPLICATION	Stump Cutter	APPLICATION	Floor Saw	
MACHINE MODEL	FSI B22	MACHINE MODEL	CS401	



#### CH440

CUSTOMER

SDMO (France)

APPLICATION

Generator

MACHINE MODEL

Perform 6500XL

### SH255, SH265



#### SH Series.

Cooling Air Cylinders Shaft

Single Horizontal

Warranty 2-Yr Consumer/90-Day Commercial/Rental

**Engine Type** 

Four-cycle, gasoline, OHV, cast-iron cylinder liner, aluminum block

**Additional Features** 

Dual oil fills and drains, dual-element air cleaner, large metal fuel tank, Oil Sentry,

(automatic low-oil shutdown system)

MODEL		SH255	SH265	
GROSS POWER @ 3600 rpm	max. hp (kW)	5.5 (4.2)	6.5 (4.8)	
DISPLACEMENT	cu in (cc)	12 (	196)	
BORE	in (mm)	2.7	(68)	
STROKE	in (mm)	2.1 (54)		
PEAK TORQUE @ rpm	ft-lb (Nm)	10.0 (13.6) @ 3000	10.2 (13.8) @ 3000	
COMPRESSION RATIO		8.8	5:1	
DRY WEIGHT	lb (kg)	35.3	(16)	
OIL CAPACITY	U.S. qt (L)	0.6	(0.6)	
FUEL CAPACITY	U.S. qt (L)	3.4 (3.3)		
LUBRICATION		Spl	ash	
DIMENSIONS* LxWxH	in (mm)	9.9 x 14.5 x 14.6	(253 x 369 x 371)	

\*Length is recoil starter to PTO mounting surface. Height is with USA 50 state evap fuel cap.





### Grillo (Italy)

CUSTOMER APPLICATION

Motor Hoe

3500

MACHINE MODEL

KOHLER® IN POWER. SINCE 1920.			



For more information, contact your KOHLER source of supply. Kohler Co. reserves the right to make modifications without prior notice.

KOHLERPOWER.IT